



# LINE-UP TO MEET CUSTOMERS' EXPECTATIONS

With the combination of the warehouse product range including Reach Trucks, Pallet Trucks, Pallet Stackers and Order Pickers, and counterbalanced forklift trucks, our product line-up is broad to comply with the diversified needs of the customers.

THE WAR THE STATE OF THE STATE

## **Reach out for perfect comfort**

#### **ALL OPERATOR SIZES**

The operator compartment is multi adjustable: left and right armrest, seat position, even the height of the floor is electric adjustable to accommodate all operator sizes.

Together with our customers the truck has been fine-tuned in the toughest applications. As the result, the Reach Trucks offers an industry leading ergonomically designed operator position for comfort and safety. For example, the hands free direction control and optimal placement of the LCD display, keyboard and (optional) writing desk all contribute to a relaxed working space resulting in a productive operator.



#### 1 | ERGO LOGIC JOYSTICK

Next to the standard Fingertip controls, the optional ERGO Logic offers up to 9 different mast related functions integrated in one ergonomic designed joystick.



#### 2 | LEADING ERGONOMICS

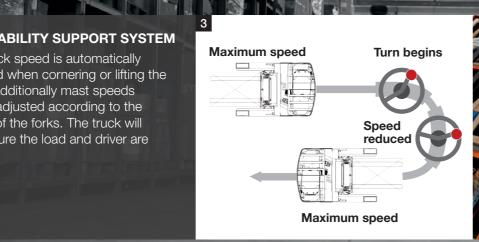
The special shaped seat backrest offers an easy switch between looking left and right. The slide down and tilt back function supports the operator while working at high lifting heights. Together with the unique mini steering wheel in armrest, the Reach Trucks offer industries leading ergonomics.

# **Safety secured**

The safety package of the Reach Trucks is based on Risk Reduction System (RRS) and makes a major contribution to the operator's safety: Stability Support System (S3), Excellent all round visibility, Automatic parking brake, Mast Lock System, and Active Spin Reduction (optional). The Active Spin Reduction will sense when the drive wheel is slipping over a wet surface and will reduce the acceleration of the wheel accordingly to regain grip.

## 3 | STABILITY SUPPORT SYSTEM

The truck speed is automatically reduced when cornering or lifting the forks. Additionally mast speeds will be adjusted according to the height of the forks. The truck will make sure the load and driver are



## 4 | CABIN & NEW OPTIVIEW MAST

The operator can perform his tasks inside the warm and comfortable fully integrated cabin, up to -35 °C in cold store applications. On top, the hydraulic layout of the new designed Optiview mast offers uncompromised visibility.

#### **OPERATOR IN CONTROL**

Very smooth and precise mast movement together with optimal view for the operator will enhance the safety of your operation.

#### **HEAVY DUTY WHEELS**

The standard High Speed High Load drive wheel is extra wide, has a longer service life and provides more stability.

## **Reach your efficiency**

#### 5 | B.I.T.E.

The Build In Test Equipment is an integrated diagnostics system. This allows for easy troubleshooting and less maintenance downtime. No extra computer equipment is needed.



The AC TECH offers productive, reliable and cost-effective operations. Automatic horizontal fork leveling, sideshift centering and load weight indication are just a few of the endless possibilities. The unique Level Assistance System allows quick access to pre-selected lift heights at the touch of a button. Longer service intervals, long life hydraulic fluid and digital diagnostic all contribute to greater levels of uptime.

#### **MAST TILT**

Standard mast tilt reduces the needed aisle width. Narrow aisles means more place for storage in the warehouse.

#### PERSONALISED PERFORMANCE

The standard log-on function restricts truck access to authorised operators. A valid PIN-code must be entered before operation and can be assigned to a dedicated performance profile.



### **6 | UNIVERSAL MOUNTING**

Today's warehouses include comprehensive management systems and scanning equipment. The Reach Trucks are prepared for mounting and power supply to this optional equipment, such as a video camera, by using a universal system.

4 REACH TRUCKS REACH TRUCKS 5

# **Reach the range**

6 REACH TRUCKS







## บริษัท สยามกลการอุตสาหกรรม จำกัด


8/5 หมู่ 8 ถนน สุขุมวิท (สายเก่า) ตำบล ท่าข้าม อำเภอบางปะกง ฉะเชิงเทรา 24130

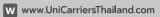
สาขาคลองหลวง โทร 02 908 1372 สาขาระยอง โทร 038 038 001-4 สาขานครราชสีมา โทร 091 871 6153 สาขาอุดรรานี โทร 042 920 198

โทร029081372สาขาปราจีนบุรีโทร037210766โทร038038001-4สาขาสุราษฎร์ธานีโทร077310411-2โทร0918716153สาขาหาดใหญ่โทร074305815-8

# Call Center

038 574 297





e marketing@siammotorsforklift.com